
Project: Now

PROGRAM HANDBOOK

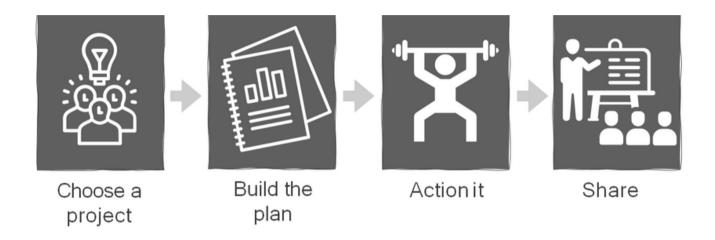
January - June 2021 WSS Edition



Action starts here.

What is Project Now?

Project Now is a youth mentorship program centered around climate action and engagement. Over the next few months you will engage in multiple sessions to plan and implement a climate action project within your school or community. You will have the opportunity to work individually or in teams on a project of your choosing and each project will be paired with an expert mentor to assist you in bringing the project to life.



The 3 core goals of this program are:

- 1. Educate on the impacts of climate change both globally and locally
- 2. Empower action and long lasting engagement
- 3. Introduce the basics of project management

Why was Project Now created?

Project Now was created in response to actions taken in 2019 by youth in Whistler and across Canada. It's clear that Climate Change is a priority for many young Canadians and that more work needs to be done by individuals, governments and businesses if we want to ensure a healthy future for all. The aim of this program is to provide you with the tools and support needed to help you turn your ideas into real action.

Shout out to the Resort Municipality of Whistler and The Whistler Blackcomb Envirofund for funding this program!



Who is Project Now For?

This program is open to any Whistler Secondary student who would like to participate. It will be facilitated by AWARE through the WSS Enviro Club.

Why should you participate in Project Now?

Certificate of Completion

- Resume (experience/volunteer hours)
- .• Letters of reference from mentors

Development of Practical Skills

- Project management experience
- Framework that can be used in future projects
- Glimpse into business case development
- Tips to effectively communicate ideas

<u>Networking</u>

 Opportunity to meet leaders within the community

Other

- Learn more about topics of Sustainability you're interested in
- Gain a better understanding of local government policies & practices
- Visibility + talents showcased
- Potential for recognition a awards

What do we expect from you?

If you choose to register for Project Now, here's what we expect from you...

- Commit to planning & implementing a project of your choosing related to climate action (this will require additional volunteer hours outside of the program sessions)
- Attend all 10 mandatory sessions
- · Participate in conversations with your team and/or mentor outside of sessions
- Track all the hours you spend on this program (these will be considered volunteer hours!)
- Participate in survey's throughout the program and tell us your honest opinion of the sessions!

Where & When does Project Now take place?

This program will take place from January to June 2021, during Thursday Enviro Club meetings with the exception of Session 8 & 11 (green dates below).

Regular sessions will **start promptly at 11:50am** and end at 12:25pm in **room 202**. There will be 10 mandatory sessions and 1 optional session. Sessions 8 & 11 will be 1-2 hours in length and take place after school (exact times to be determined).



Who are your contacts for Project Now?



Taniell Hamilton
AWARE Whistler
Program Coordinator
thamilton@awarewhistler.org



Emma Stapleton
WSS Enviro Club
Teacher
estapleton@sd48.bc.ca



Sierra Haziza WSS Enviro Club President sierrah46@sd48.org



CLIMATE ACTION

The following pages provide some information on what's happening both globally and locally around climate change.



Think Global, Act Local

"The Sustainable Development Goals are a universal call to action to end poverty, protect the planet and improve the lives and prospects of everyone, everywhere. The 17 Goals were adopted by all UN Member States in 2015, as part of the 2030 Agenda for Sustainable Development which set out a 15-year plan to achieve the Goals."







































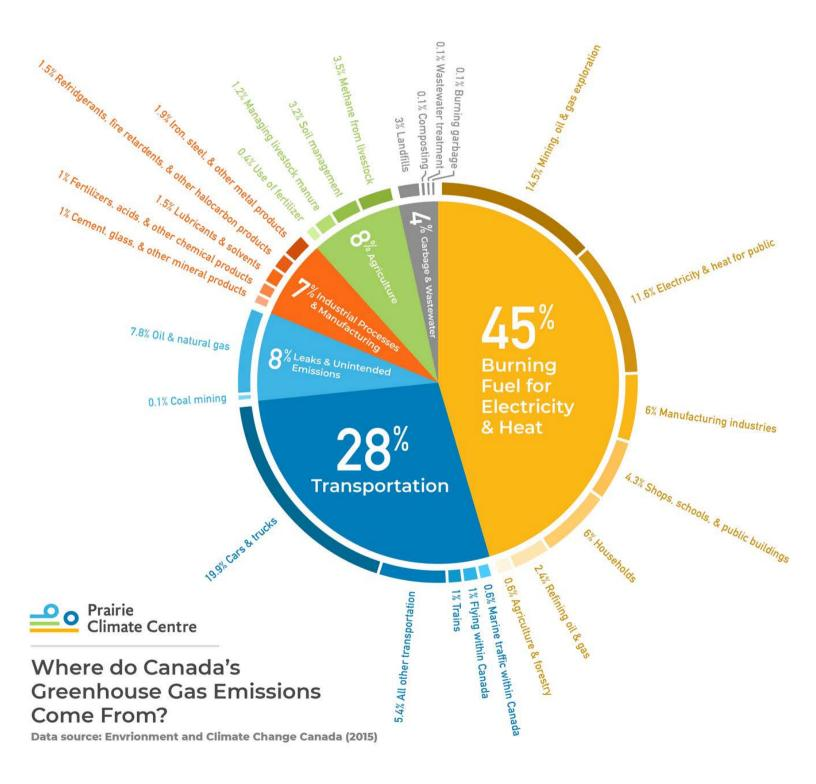


"With just 10 years to go, an ambitious global effort is underway to deliver the 2030 promise—by mobilizing more governments, civil society, businesses and calling on all people to make the Global Goals their own."

https://www.un.org/sustainabledevelopment

What are the main drivers of Climate Change?

Understanding the source of where emissions are coming from is the first step in understanding where you can have an impact. This type of information helps decision makers identify their biggest opportunities and strategize where they should place their budgets & efforts. Below is a breakdown of Canada's emission sources from 2015.



What's happening in Whistler?

Whistler's Emissions

About 90% of Whistler's greenhouse gas emissions are from **vehicle transport** and **natural gas** use in buildings!



What is natural gas used for in buildings?

- Heating (hot water tanks, boilers in large buildings, fireplaces)
- Cooking (gas stoves, barbeques)

Whistler's goals

1. 2030: 50% reduction in GHG's

2. 2050: 80% reduction in GHG's

3. 2060: 90% reduction in GHG's



...below 2007 levels

(this is called a baseline and is required to compare current numbers against and track success)

Whistler's Plan

Climate Action Big Moves Strategy

Transportation	1	MOVE BEYOND THE CAR	By 2030, 50% of all trips in Whistler are by transit and active transportation.	
	2	DECARBONIZE PASSENGER & COMMERCIAL TRANSPORTATION	By 2030, 50% of all vehicle kilometres travelled are from zero-emission vehicles .	
	3	REDUCE VISITOR TRAVEL EMISSIONS	By 2030, Whistler demonstrates leadership in redefining tourism in a low carbon world.	
in liding in the second	4	BUILD ZERO EMISSION BUILDINGS	By 2030, all new buildings achieve the top step in B.C.'s Energy Step Code, use only low carbon heating systems , and embodied carbon emissions drop by 40%.	
	5	MAKE EXISTING BUILDINGS BETTER	By 2030, reduce emissions from residential buildings by 20% and from large commercial buildings by 40%	
Waste	6	CLOSE THE LOOP & SHIFT TOWARD LOWER CARBON CONSUMPTION	By 2030, reduce waste sector emissions by 95% and reduce embodied emissions from products and services.	

What can you do?



Bike More. Drive Less.



Public transit over private.



Reduce. Reuse. Recycle/Compost ...In that order.



Say no to single-use products.



Eat less meat.



Choose to reuse.



Buy second-hand.



Unplug electronics.



Turn down the heat, put on a sweater.



Speak truth to power. Make your voice heard.



Attend events and support others (peacefully!).

We don't need a few people doing EVERYTHING we need a lot of people doing something!

Do what works for you. Remember, this will be different for everyone.

Shame is paralyzing.
Time to focus on what
people ARE doing and
stop dwelling on what
they're not.

Momentum is catalyzing.
Bring on the positive recognition.



PROJECT PLANNING

The following pages provide the framework for project planning that will be covered throughout this program.

Project Planning 101

Start by thinking about:

- 1. What do you want to know or what do you want others to know? Is there a specific behavior you want to change?
- 2. How will the outcome(s) of your project benefit the environment?

Types of Projects

There are many different types of projects and almost all of them involve multiple elements woven into them. You don't have to choose just one type of project, your project can be a combination of many!

- Challenge
- Skills Building/ Workshop
- Event
- Awareness/ Educational Campaign
- Product/Service

- Recognition
- Research
- Investigative
- Advocacy
- Networking















Things to Consider When Planning your Project...

- Think about the audience you want to address and consider what type of project will resonate with them.
- Look at who is already working on similar initiatives and partner wherever possible. Momentum is powerful, so be strategic and try to avoid reinventing the wheel!

Project Planning Board

Below is an example of the project planning board you will complete throughout this program. It's designed to help you think through all the different elements of planning a project and is a framework for setting SMART targets (specific, measurable, achievable, realistic, timely). These targets will keep you organized and help you measure the success of your project!

Projec	t Planning E	Team Members: Date:		
Project Overview: Purpose Why are you doing this project?		Project Details: Actions What will you do to achieve your goals?	Resources What will you need?	Project Timeline: Milestone 1: Complete by:
Goals What are you trying to change? BE SPECIFIC			Metrics How will you measure success?	Milestone 2: Complete by: Milestone 3:
Stakeholders Who will be involved? Target Audience? Supporters?		Communications What is your target audience message for them?	and what is your main	Complete by:
Location	Date/Time	Potential Barriers/ Challenge	S	Milestone 4: Complete by:
Where?	When?	Real?	Perceived?	Follow up plan: Execute plan & collect data Analyze data and report metrics to AWARE Provide feedback/thank you's to relevant stakeholde. Create a presentation for peers Other:





PROJECT EXAMPLES

The following is a collection of examples to help spark creativity and inspire projects that you may choose to action within your community.

BE BOLD. BE HEARD.





SKILLS BUILDING/ WORKSHOP

Teaching a specific skillset or understanding.

- "Garbage Food"
 Webinar Series
- How to make your own...
- How to fix a...

EVENT

A thing that happens on a specific date or across multiple dates.

Examples:

- Film Screening
- Clothing Swap
- Community Clean-Up
- Community Garage Sale
- Webinar





EDUCATION/ AWARENESS CAMPAIGN

Provides information to intrinsically motivate people to change their behaviors.

- Anti-Idling Campaign
- Energy Awareness
- Art Installation
- Social Media Campaign
- "Make a Pledge" Campaign

PRODUCT/ SERVICE

Creating awareness for a cause by offering something in return.

Examples:

- Mission Roots Cafe
- Operation Take Two





missionrootscafe.weebly.com operationtaketwo.com



RECOGNITION

Increase momentum through positive reinforcement

- Zero Heroes
- Green Awards

RESEARCH

Analyzing information already available and drawing conclusions from the review of your findings.

Examples:

- Report
- Presentation
- Guidebook

operationtaketwo.com







INVESTIGATIVE

Acquiring new data from your own sources such as surveys, focus groups, interviews, experiments, etc and drawing conclusions.

- Waste Audit
- Energy Audit
- Interview
- Mini-Documentary
- Presentation/ Report

ADVOCACY

Provokes change through awareness and social pressure.

Examples:

- Fridays for future
- Letter writing campaign
- Connecting with local elected officials



Resort Municipality Committees of Council > Advisory Design Panel > Economic Partnership Initiative Committee > Emergency Planning Committee > Festivals, Events and Animation Oversight Committee > Forest and Wildland Advisory Committee > Liquor Licence Advisory Committee > May Long Weekend Committee > Mayor's Task Force on Resident Housing > Measuring Up Committee > Public Art Committee > Recreation Leisure Advisory Committee > Strategic Planning Committee > Technology Advisory Committee > Transportation Advisory Group > Transit Management Advisory Committee > Whistler Bear Advisory Committee > Zero Waste Select Committee

NETWORKING

Relies on collaboration and knowledge sharing to catalyze change.

- Mock COP (Youth Conference)
- RMOW Committees of Council
- Enviro Club

DO SOMETHING NOW.

